

FREE TO SHINE



OFF-GRID

LED SOLAR AREA LIGHT **COMPARES TO 400W HID**

- Off-Grid completely free to operate, plus no trenching or wiring required
- All-in-one design
- Exclusive long-lasting battery withstands extreme temperatures
- Easy to install and operate
- Adjustable solar panel can be mounted up to 16 ft away from light engine
- Custom optics and color temperatures available

CE F©

PART #	UPC	COMPARABLE TO	LUMENS	сст	EPA
SL-SAL-OG-50W-50K-SF-BK-G1	844006050405	400W	9800	5000K	6.1

BRACKET & ADDITIONAL SOLAR PANEL - MUST ORDER SL-SAL-50W-2PANELKIT SEPARATELY (SHIPPED IN A SEPARATE BOX)

PART #	DESCRIPTION
SL-SAL-50W-2PANELKIT	2X 50W SOLAR PANELS, 10 FOOT EXTENSION CABLE, 6 FOOT Y-CABLE, ADJUSTABLE BRACKET





















solera-solar.com

847.380.3540



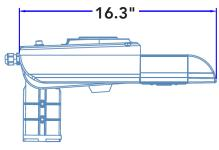


FREE TO SHINE

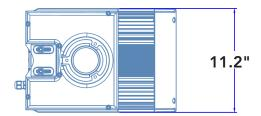
OFF-GRID

LED SOLAR AREA LIGHT COMPARES TO 400W HID

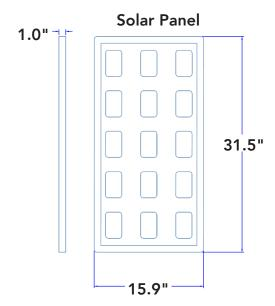
Fixture Side View



Fixture Top View



(Total fixture weight = 30lbs)



ADDITIONAL BRACKETS MUST BE PURCHASED SEPARATELY (SLIP-FITTER BRACKET INCLUDED WITH FIXTURE)

ADDITIONAL BRACKETS & ACCESSORIES	SOLERA PART #	DESCRIPTION
	SL-SAL-BKT-RP-BK-G1	Round pole bracket
	SL-SAL-BKT-SP-BK-G1	Square pole bracket
	SL-SAL-BKT-ST-3-BK-G1	3" square tenon bracket
	SL-SAL-BKT-RT-3-BK-G1	3" round tenon bracket
	SL-SAL-BKT-WM-BK-G1	Wall mount bracket











SL-SAL-BKT-SP-BK-G1

SL-SAL-BKT-ST-3-BK-G1

SL-SAL-BKT-WM-BK-G1

• Default Setting - No Adjustments Necessary

The default setting is Dusk 'till Dawn @ 80% first 2 hours, 50% constant & 80% w/ motion for the rest of the night.

